R 130



Storage Bin 168 kg

Complete range: R 100 - R 130 - R 150 - R 190 - R 250 - R 300 - R 400

Technical features

- Convenient & hygienic internal ice scoop holder.
- Exterior panels in durable stainless steel.
- Polyurethane Insulation.
- High density, non-corroding Polyethylene bin liner, is designed with easy-to-clean rounded corners, and resists scratches and scuffs from ice scoops.
- Robust door frame will resist operational abuse.
- Rounded door-lip profile allows an easy reach for enhanced ease of operation.
- Fully removable door gasket seals door opening to reduce ice melt, easily disassembled for manual cleaning.
- Internal ice deflector enhances ice distribution to maximize bin storage capacity.
- Load resistant, stainless steel adjustable legs.
- Bin Caster available on request for selected models.
- Storage bin base drain tube conveniently rotates at 360° radiusto allow ease-of-connection with any floor water drain position.



Bin	Compatibility	Ice Machine	
R 130	~	SVD 152-222	
	✓	SPN 125-255	
	CBT22EFCD	SPN 405-605	
	CBT22EFCD	SNM 300-500	

LEGEND:

✓: Perfect combination between ice maker and bin •: Ice chute cut-out performed upon installation CBTxxxxxxxxxx : need additional bin top

Bin capacity	Dimensions and weight	
	Net size WxDxH	568 x 872 x 1271 mm
168 kg of ice	Net weight	48 kg
looky of lee	Shipping size WxDxH	620 x 940 x 1310 mm
	Shipping weight	62 kg

Technology and Certifications

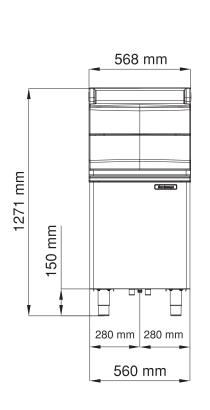


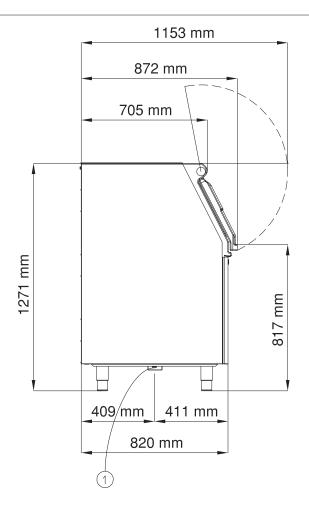
R 130

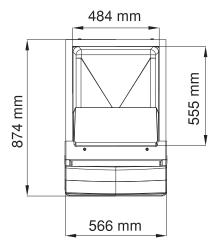


Storage Bin 168 kg

Complete range: R 100 - R 130 - R 150 - R 190 - R 250 - R 300 - R 400







1) Drain Ø 20 mm

MILANO OFFICE Sales Dept. Tel. +39 02 93900215 e-mail: sales@simag.it Service Dept. Tel. +39 02 93960357 e-mail: service@simag.it SIMAG FAR EAST Singapore Office Tel. ++65 6738 5393 e-mail: scotsman@scotsman.com.sg